Rolf Ziegler
Institute of Sociology
Ludwig-Maximilians-University Munich



### **Research Question:**

Are there differences in early growth and longrun chances of survival between newly founded businesses of women and men in East (Leipzig) and West (Upper Bavaria) and how may they be explained?



The Database



- The Database
- Differences in Early Growth of Male and Female Businesses



- The Database
- Differences in Early Growth of Male and Female Businesses
- Differences in Long-run Rates of Survival
   Between Male and Female Businesses



- The Database
- Differences in Early Growth of Male and Female Businesses
- Differences in Long-run Rates of Survival
   Between Male and Female Businesses
- Brief Summary

### **Munich and Leipzig Founder Studies**

Region	Chamber of Commerce (IHK) Munich and Upper Bavaria	Chamber of Commerce (IHK)Leipzig
Founding Cohort	1985 and 1986 N = 28.646	1991 N = 3.416
Paneldesign	Retrospective	Prospective
Date of Interviewing	1990	1992 and 1995
Number of Respondents	N = 1710	N = 518
Date of Check with Register	Spring 1997	End 2002
Maximal Number of Cases for Multivariate Analyses	1669	430
Institution	Institute of Sociology LMU Munich	Institute of Sociology LMU Munich Institute of Sociology University of Leipzig
Financing	Deutsche Forschungsgemeinschaft IHK Munich and Upper Bavaria	Deutsche Forschungsgemeinschaft IHK and HWK Leipzig



### **Question 1:**

Are there differences in early growth of male and female businesses?





Growth of Employment



- Growth of Employment
- More than 10% Annual Growth of Turnover



- Growth of Employment
- More than 10% Annual Growth of Turnover
- Enlargement of Business Site



- Growth of Employment
- More than 10% Annual Growth of Turnover
- Enlargement of Business Site
- Growth of Capital Investment

### **Cumulative Index of Early Growth**

	Munich		Leipzig	
	women	men	women	men
no item of growth	61	50	43	30
1 item of growth	26	25	27	19
2 items of growth	8	14	11	19
3 items of growth	4	7	14	15
4 items of growth	1	4	5	17
N =	539	1156	164	297
at least 2 items of growth	13%	25%	30%	51%

weighted data; figures in %

# 4

# How may these differences be accounted for?

Human Capital Theory: Resources of Founder

	Munich		Leipzig	
	women	men	women	men
Years of Schooling	12,3	13,5	13,7	14,6
Years of Work Experience	13,2	15,1	19,5	20,2
Industry-specific Experience	51%	59%	56%	48%
Self-employment Experience	18%	35%	11%	17%
Leadership Experience	41%	57%	36%	54%



# How may these differences be accounted for?

- Human Capital Theory: Resources of Founder
- Organizational Ecology: Firm Characteristics

	Munich		Lei	ozig
	women	men	women	men
Years of Schooling	12,3	13,5	13,7	14,6
Years of Work Experience	13,2	15,1	19,5	20,2
Industry-specific Experience	51%	59%	56%	48%
Self-employment Experience	18%	35%	11%	17%
Leadership Experience	41%	57%	36%	54%
Follower Business	24%	24%	21%	10%
Amount of Capital Invested mean median No. of Employees at Founding	37 2 1,8	104 20 2,6	72 20 1,8	159 25 4,1
Registered Company (1=Yes)	7%	22%	4%	14%



# How may these differences be accounted for?

- Human Capital Theory: Resources of Founder
- Organizational Ecology: Firm Characteristics
- Environmental Conditions: Branch of Industry

	Munich		Lei	ozig
	women	men	women	men
Years of Schooling	12,3	13,5	13,7	14,6
Years of Work Experience	13,2	15,1	19,5	20,2
Industry-specific Experience	51%	59%	56%	48%
Self-employment Experience	18%	35%	11%	17%
Leadership Experience	41%	57%	36%	54%
Follower Business	24%	24%	21%	10%
Amount of Capital Invested mean median	37 2	104 20	72 20	159 25
No. of Employees at Founding	1,8	2,6	1,8	4,1
Registered Company	7%	22%	4%	14%
Branch of Industry				
Retail Trade	32%	22%	50%	36%
Manufacturing, Construction	2%	5%	3%	7%
Wholesale	8%	19%	7%	10%
Transportation	6%	10%	4%	9%
Insurances	3%	9%	9%	13%
Restaurants	12%	7%	16%	7%
Person-Related Services	14%	12%	7%	11%
Firm-Related Services	22%	16%	4%	7%

### Effects of Gender Without and With Control of Determinants of Early Growth

Chances of Early Growth of	Munich	Leipzig
Firms of Women (Without Control of Determinants of Growth)	,39***	,38***

Unit effects exp(B) on odds-ratio in a logistic regression; dependent variable: at least 2 indicators of growth present; significance level .001\*\*\*

### Effects of Gender Without and With Control of Determinants of Early Growth

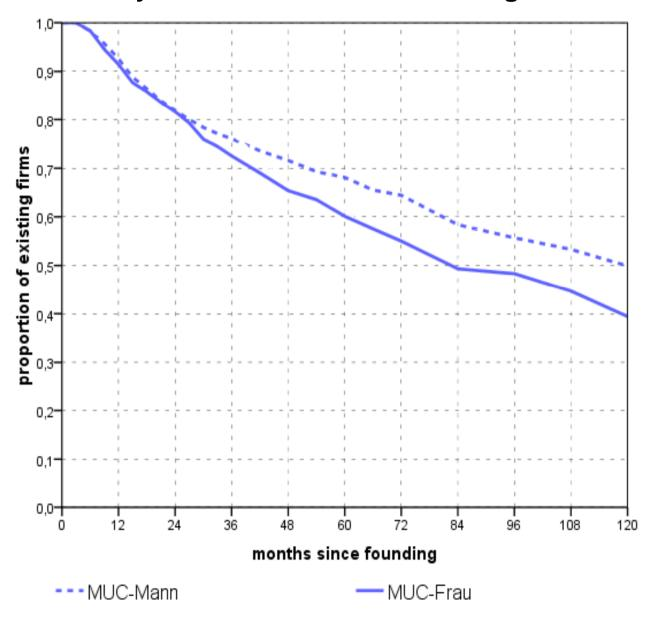
Chances of Early Growth of	Munich	Leipzig
Firms of Women (Without Control of Determinants of Growth)	,39***	,38***
Firms of Women (With Control of Determinants of Growth)	,59***	,46***

Unit effects exp(B) on odds-ratio in a logistic regression; dependent variable: at least 2 indicators of growth present; significance level .001\*\*\*

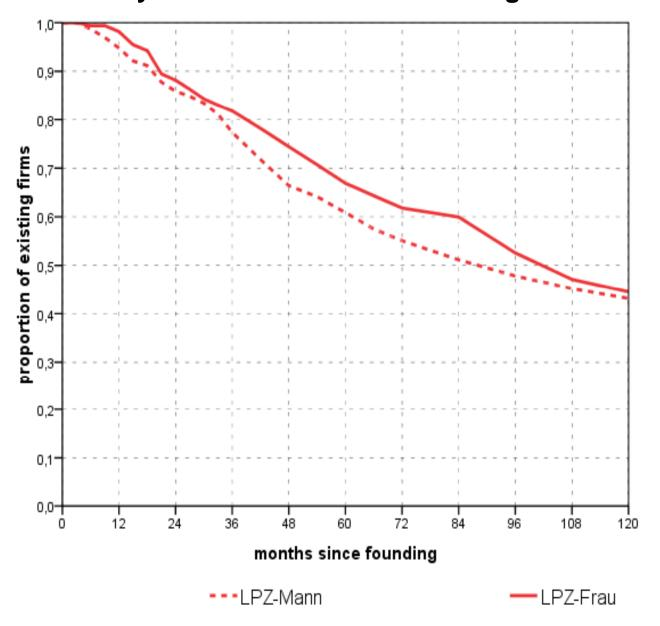
# Question 2:

Are there differences in long-run rates of survival between male and female businesses?

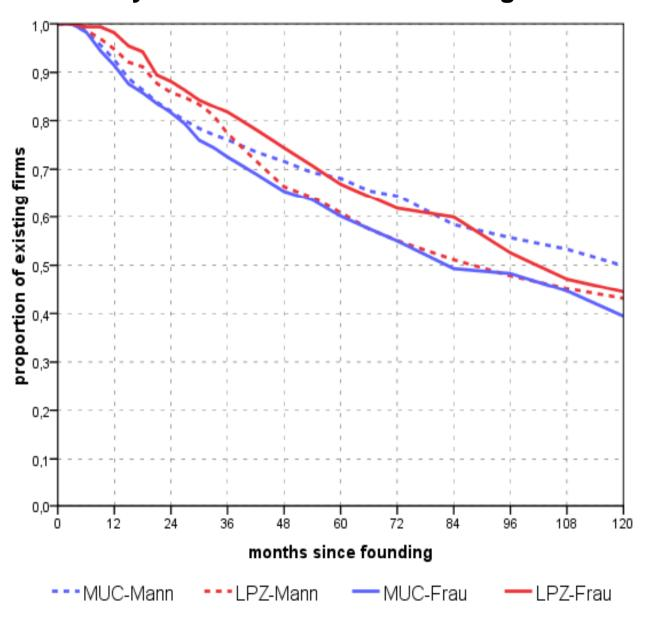
### **Survival of Newly Founded Businesses During the First 10 Years**



### **Survival of Newly Founded Businesses During the First 10 Years**



### **Survival of Newly Founded Businesses During the First 10 Years**



### **Long-run Survival Rates**

Percentage of surviving	Munich women men		Leipzig women men	
businesses after	Womon	111011	Wolffield	111011
5 years	73%	76%	82%	77%
8 years	48%	56%	53%	48%
10 years	39%	50%	44%	43%
N =	539	1156	164	297

Life table analysis with weighted data

### **Long-run Survival Rates**

Percentage of	Munich		Leipzig	
surviving businesses after	women	men	women	men
5 years	73%	76%	82%	77%
8 years	48%	56%	53%	48%
10 years	39%	50%	44%	43%
N =	539	1156	164	297
Median number of years surviving	6,9	10	8,5	7,4

Life table analysis with weighted data



# How may these differences be accounted for?

#### Resources of Founder:

Years of Schooling, Years of Work Experience, Industry-specific Experience, Self-employment Experience, Leadership Experience

#### Firm Characteristics:

Follower Business, Amount of Capital Invested, No. of Employees at Founding, Registered Company

#### Environmental Conditions:

**Branch of Industry** 



# How may these differences be accounted for?

#### Resources of Founder:

Years of Schooling, Years of Work Experience, Industry-specific Experience, Self-employment Experience, Leadership Experience

#### Firm Characteristics:

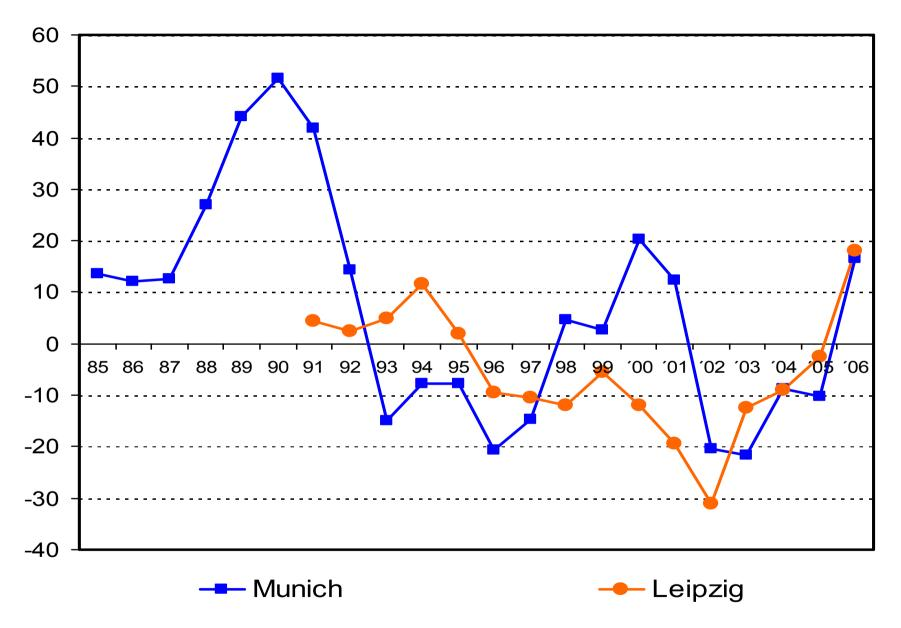
Follower Business, Amount of Capital Invested, No. of Employees at Founding, Registered Company

#### Environmental Conditions:

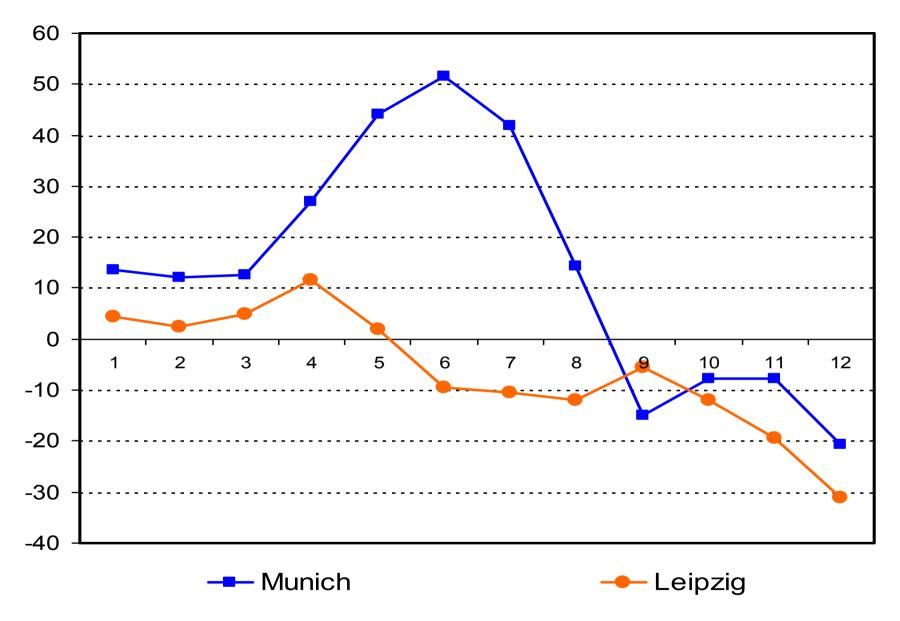
**Branch of Industry** 

### Economic Development:

early growth business cycles



Business cycles between 1985 and 2006 in Munich and Leipzig Source: "Konjunkturbarometer" of IHK München und Oberbayern and of IHK Leipzig



Business cycles during the first 12 years after founding Source: "Konjunkturbarometer" of IHK München und Oberbayern and of IHK Leipzig

 To test these hypotheses Cox-regression with constant and with time-dependent covariates were run.

- To test these hypotheses Cox-regression with constant and with time-dependent covariates were run.
- The coefficients in the following tables describe the percentage change of the monthly mortality rate of firms founded by women as compared with businesses founded by men.

- To test these hypotheses Cox-regression with constant and with time-dependent covariates were run.
- The coefficients in the following tables describe the percentage change of the monthly mortality rate of firms founded by women as compared with businesses founded by men.
- Positive signs indicate an increase of the mortality rate, i.e. a negative effect on survival; on the other hand, negative signs indicate a positive effect on survival.

- To test these hypotheses Cox-regression with constant and with time-dependent covariates were run.
- The coefficients in the following tables describe the percentage change of the monthly mortality rate of firms founded by women as compared with businesses founded by men.
- Positive signs indicate an increase of the mortality rate, i.e. a negative effect on survival; on the other hand, negative signs indicate a positive effect on survival.
- Significance levels are: .01\* and .001\*\*

Percent Change of Long-run Monthly Mortality Rate of Firms of Women as compared with Firms of Men	Munich	Leipzig

Percent Change of Long-run Monthly Mortality Rate of Firms of Women as compared with Firms of Men	Munich	Leipzig
without Control of Covariates	+ 42 **	+ 2

Percent Change of Long-run Monthly Mortality Rate of Firms of Women as compared with Firms of Men	Munich	Leipzig
without Control of Covariates	+ 42 **	+ 2
with only Control of Resources of Founder: Years of Schooling, Years of Work Experience, Industry-specific Experience, Self-employment Experience, Leadership Experience	+ 7	<b>–</b> 5

Percent Change of Long-run Monthly Mortality Rate of Firms of Women as compared with Firms of Men	Munich	Leipzig
without Control of Covariates	+ 42 **	+ 2
with only Control of Resources of Founder: Years of Schooling, Years of Work Experience, Industry-specific Experience, Self-employment Experience, Leadership Experience	+ 7	<b>–</b> 5
with only Control of Firm Characteristics: Follower Business, Amount of Capital Invested, No. of Employees at Founding, Registered Company	+ 8	- 4

Percent Change of Long-run Monthly Mortality Rate of Firms of Women as compared with Firms of Men	Munich	Leipzig
without Control of Covariates	+ 42 **	+ 2
with only Control of Resources of Founder: Years of Schooling, Years of Work Experience, Industry-specific Experience, Self-employment Experience, Leadership Experience	+ 7	- 5
with only Control of Firm Characteristics: Follower Business, Amount of Capital Invested, No. of Employees at Founding, Registered Company	+ 8	- 4
with only Control of Environmental Conditions: Branch of Industry	+ 33 **	+ 1

Percent Change of Long-run Monthly Mortality Rate of Firms of Women as compared with Firms of Men	Munich	Leipzig
without Control of Covariates	+ 42 **	+ 2
with only Control of Resources of Founder: Years of Schooling, Years of Work Experience, Industry-specific Experience, Self-employment Experience, Leadership Experience	+ 7	- 5
with only Control of Firm Characteristics: Follower Business, Amount of Capital Invested, No. of Employees at Founding, Registered Company	+ 8	- 4
with only Control of Environmental Conditions: Branch of Industry	+ 33 **	+ 1
with only Control of Economic Development: Early Growth, Business Cycles	+ 28 *	<b>–</b> 5

Percent Change of Long-run Monthly Mortality Rate of Firms of Women as compared with Firms of Men	Munich	Leipzig
without Control of Covariates	+ 42 **	+ 2
with only Control of Resources of Founder: Years of Schooling, Years of Work Experience, Industry-specific Experience, Self-employment Experience, Leadership Experience	+ 7	<b>–</b> 5
with only Control of Firm Characteristics: Follower Business, Amount of Capital Invested, No. of Employees at Founding, Registered Company	+ 8	- 4
with only Control of Environmental Conditions: Branch of Industry	+ 33 **	+ 1
with only Control of Economic Development: Early Growth, Business Cycles	+ 28 *	<b>–</b> 5
with Control of all Covariates	- 4	<b>– 15</b>

### % Change of Monthly Mortality Rate (Cox-Regression)

	München	Leipzig
Gender (1=woman)	- 4	<b>–</b> 15
Years of Schooling	<u> </u>	– 2
Years of Work Experience	_ 1	+ 1
Industry-specific Experience (1=Yes)	– 26	+ 33
Self-employment Experience (1=Yes)	+ 8	+ 31
Leadership Experience (1=Yes)	– 12	– 9
Follower Business (1=Yes)	- 29	<b>– 15</b>
Amount of Capital Invested (log)	<b>–</b> 2	– 4
No. of Employees at Founding (log)	– 15	<u> </u>
Registered Company (1=Yes)	– 40	– 33
Branch of Industry (ref. category: Retail Trade)		
Manufacturing, Construction	- 30	+16
Wholesale	– 29	– 20
Restaurants	+ 96	– 10
Transportation	+ 213	– 1
Insurances	+ 160	– 85
Firm-Related Services	+ 102	– 58
Person-Related Services	+ 96	– 28
Early success (at least two indicators of growth)	- 63	- 43
Business cycles	– 6	+3



# Early Growth

 Both in Leipzig and in Munich female businesses are less expansive during the first three years after founding.

## Early Growth

- Both in Leipzig and in Munich female businesses are less expansive during the first three years after founding.
- This lower early growth of female firms shows up even after controlling for differences in human resources, firm characteristics and branch of industry.



In Munich female businesses have higher long-run mortality rates than male firms.



- In Munich female businesses have higher long-run mortality rates than male firms.
- In Leipzig long-run mortality rates are almost equal.



- In Munich female businesses have higher long-run mortality rates than male firms.
- In Leipzig long-run mortality rates are almost equal.
- Resources of founder and firm characteristics reduce the differences between the two regions.



- In Munich female businesses have higher long-run mortality rates than male firms.
- In Leipzig long-run mortality rates are almost equal.
- Resources of founder and firm characteristics reduce the differences between the two regions.
- Branch of industry and economic development have a minor influence.




 Controlling for all these covariates, in Munich there exist practically no differences between the survival chances of female and male businesses.



- Controlling for all these covariates, in Munich there exist practically no differences between the survival chances of female and male businesses.
- However, in Leipzig the long-run survival chances of female businesses then turn out to be higher than those of firms of men.

## München



## Leipzig







