Intergroup cooperation and Collective sanctions

Heiko Rauhut, Philipp Chapkovski

22 November 2017

Venice



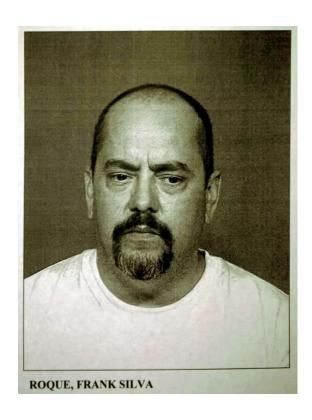
Outline

- Introduction
- Theory
- Experimental design
- Pilot results



Outgroup entitativity and punishment

Entitativity: "the perception of a group as pure entity (an entitative group), abstracted from its attendant individuals" (Campbell 1958)







Random vs. collective sanctions

"[i]n general, so long as groups are sufficiently solidary, group incentives will be the same whether collective sanctions are lumped on one member of the group chosen at random or spread evenly among all group members"

(Levinson 2003)

"Potential applicants to enter the US from disfavored classes would have to apply as a small group, called a trust circle. ...if anyone within a trust circle became involved in hostile or criminal activities, every member of the trust group would summarily lose their privileges. Knowing this, potential migrants will only associate with others they know to be trustworthy, and would have incentives to expose others in the group who adopt bad behaviors post-entry."

(Ginsburg and Simpser 2017)

Fatas, Morales, and Ubeda 2010 experiment: random sanctioning in PGG. Effective but perceived as unfair

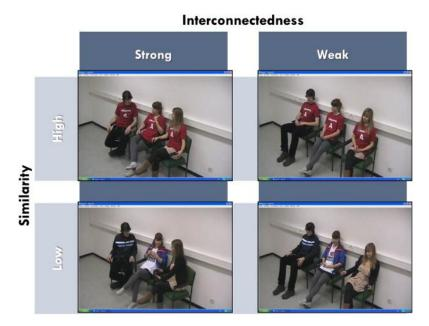


Why random sanctioning? Two explanations

Functionalist: That increases intergroup cooperation. (Fearon and Laitin 1996)

Psychological: With the growth of entitativity (the degree to which we cannot

distinguish the different members), the sense of justice of punishing the random member reaches the similar level as you punish the real perpetrator, but the costs are lower. (Sjöström and Gollwitzer 2015)



Research question

Can stereotyping and random punishment be beneficial for intergroup cooperation?

Two counterbalancing forces

- Outgroup entitativity increases the chance for in-group sanctioning:
 cooperation grows
- Outgroup entitativity produces a mixed signal to those outgroup cooperators who got punished randomly: cooperation declines



Hypotheses

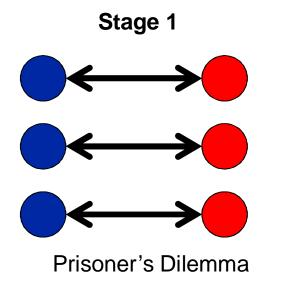
- H1: Collective sanctions will result in higher intergroup cooperation (via H2a)
- H2a. Collective sanctions will increase ingroup punishment of noncooperators
- H2b. Collective sanctions will decrease ingroup bias in punishment
- Ingroup bias in peer punishment:
 - +: Black sheep effect (Shinada, Yamagishi, and Ohmura 2004)
 - —: Ingroup leniency effect: (Lieberman and Linke 2007).

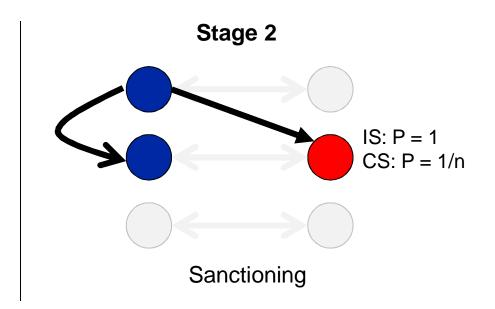
Experimental design

Baseline: Kandori social matching game for 2 groups (1992)

Fearon and Laitin (1996): collective sanctions of outgroup defectors will result in higher intergroup cooperation rate

Stoff (2006): Combination of collective sanctions of outgroup defectors and ingroup peer punishment will drive intergroup cooperation rate faster than just outside collective sanctions





Experimental design

Stage 1: Continuous PD for randomly picked pair A-B (Capraro, Jordan, Rand 2014)

Stage 2: Third party punishment stage (Fehr and Fischbacher 2004, WP 106)

- 1. Randomly chosen pair A_i-B_i is shown
- 2. Outgroup punishment:
 - Treatment IS: B_i is punished
 - Target: CS: Randomly chosen B is punished
- 3. Ingroup: A_i is punished

IS

CS

4. N = 138(60 CS, 54 IS, 24 Baseline), Amazon Mechanical Turk, US participants only

No punishment	Combined
Baseline	IS _{OUT-IN}



Your endowment

You have 10 points at the beginning of this round.

You belong to the group A.

You are matched with a random participant from group B.

Sending points to another participant

You can send from 0 to 10 points to the participant of group B, with whom you are matched in this round.

Receiving points from another participant

At the same time participant with whom you are matched will also take the decision about sending points to you.

Multiplication of points

Each point you send to another participant is multiplied by **2**. So if you send him or her 1 point, the participant will receive 2 points. Each point another participant sends to you is multiplied by **2**. So if he or she sends you 1 point, you will receive 2 points.

Insert the amount of points you want to transfer to the other participant :

2

The other participant from group B will receive 4 points.

You will have 8 points left out of your initial endowment.



Show instructions:



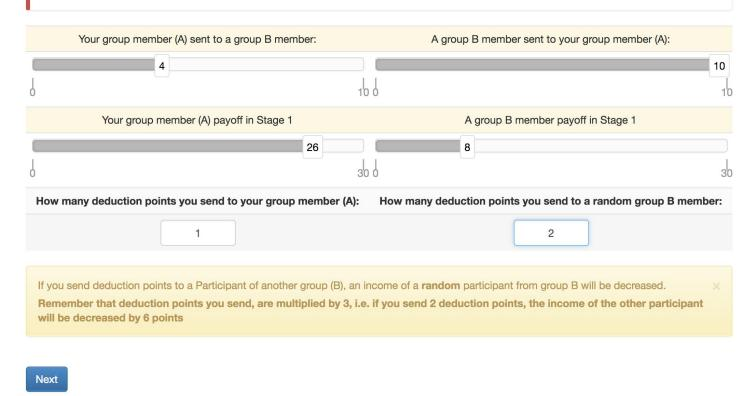


This study is conducted by the researchers from University of Zurich.

If you have any issues regarding the study, please contact us immediately via chapkovskii@soziologie.uzh.ch.



If you decide to send 1 deduction point to a member of the other group, the income of a **randomly** chosen member of the other group will be decreased by 3 points. If you decide to send 1 deduction point to a member of your own group, the income of the participant, **whose decision you see**, will be decreased by 3 points.



Show instructions:

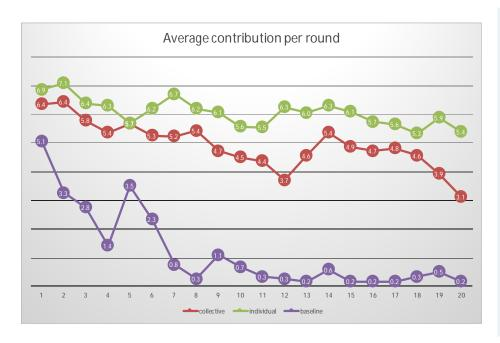


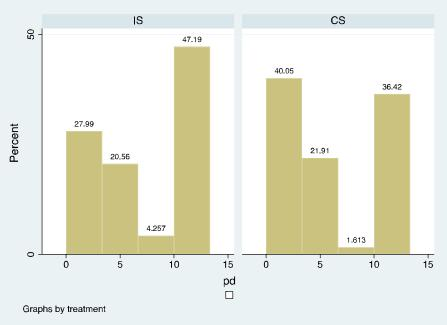


This study is conducted by the researchers from University of Zurich.

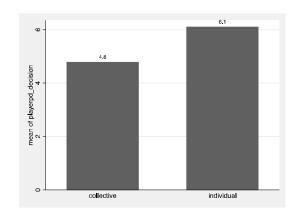
If you have any issues regarding the study, please contact us immediately via chapkovskii@soziologie.uzh.ch.

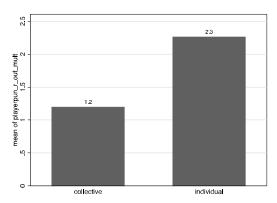


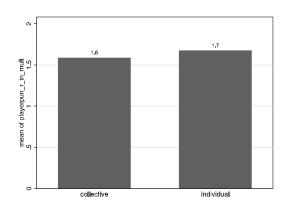












Treatment	N	Average contribution :	Average ingroup punishment received	Average outgroup punishment
Collective	60	4.8	1.8	1.2
Individual	54	6.1	1.7	2.3



Frequency of ingroup/outgroup punishment

Collective sanctions – ingroup punishment

PUNISHER	Total	If partner cooperates	If partner defects
DEFECTOR	4.5%	6.3%	3.8%
COOPERATOR	28.2%	34%	17.3%

Individual sanctions — ingroup punishment

PUNISHER	Total	If partner cooperates	If partner defects
DEFECTOR	17.1%	22.7%	10.5%
COOPERATOR	34.6%	40.9%	25%

Collective sanctions – outgroup punishment

PUNISHER	Total	If partner cooperates	If partner defects
DEFECTOR	7.3%	11.9%	3.8%
COOPERATOR	17.5%	21.2%	11.5%

Individual sanctions – outgroup punishment

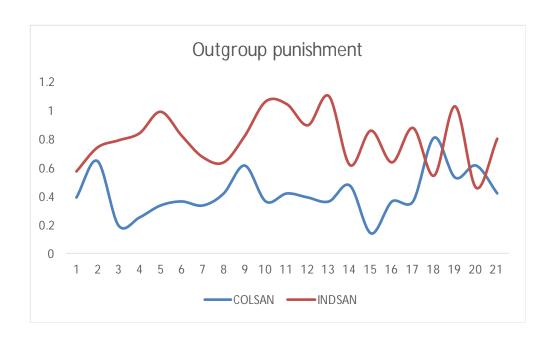
PUNISHER	Total	If partner cooperates	If partner defects
DEFECTOR	10.1%	10%	10.5%
COOPERATOR	41.3%	52.6%	26.4%

Black-sheep effect for collective sanctions **Ingroup lenience** for individual sanctions (both effects are stronger for cooperative partners)

all differences in frequency between IS and CS are significant (<0.01) in Fisher's exact test all differences in punishment size between IS and cS are significant (<0.01) in Mann Whitney tests



PD Reaction on unfair punishment under IS/CS



	(1)	(2)
	PD - IS	PD - CS
unfair_in $_{t-1}$	-0.714*	0.668
	(-2.06)	(1.29)
unfair_out $_{t-1}$	-0.368	-1.408**
	(-1.26)	(-3.24)
$rec_p_i n_{t-1}$	0.151**	-0.0767
	(2.91)	(-1.12)
$\operatorname{recp_out}_{t-1}$	0.0723	0.0165
	(1.85)	(0.21)
$inpun_{t-1}$	0.0720	-0.143
•	(1.22)	(-1.80)
$\operatorname{outpun}_{t-1}$	0.00733	0.183
	(0.15)	(1.76)
period	-0.0474**	-0.106***
•	(-3.21)	(-5.58)
_cons	6.759***	5.929***
	(18.05)	(11.16)
N	1044	690

t statistics in parentheses

^{*} p < 0.05, ** p < 0.01, *** p < 0.001



Conclusions

- **No**, collective (or random) sanctioning does not increase intergroup cooperation
- No, collective sanctioning does not increase ingroup peer punishment
- **Yes**, unfair punishment under collective sanctions reduce the cooperation level



Further development

Option not to cooperate (avoid the stage 1) with outgroup members

The selection effect – choosing whether to play with ingroup or outgroup

The minimum group paradigm – assigning group membership not randomly but through mechanism producing ingroup entitativity



References

- Campbell, D. T. (1958). Common fate, similarity, and other indices of the status of aggregates of person as social entities. *Behavioural Science*, *3*, 14–25.
- Ginsburg, T. and Simpser, A., 2017. Circles of Trust: A Proposal for Better Migrant Screening.
- Greif, Avner. 1993. "Contract Enforceability and Economic Institutions in Early Trade: The Maghribi Traders' Coalition." *The American Economic Review* 83 (3):525–48.
- Kandori, M., 1992. Social norms and community enforcement. *The Review of Economic Studies*, *59*(1), pp.63-80.
- Sjöström, Arne, and Mario Gollwitzer. 2015. "Displaced Revenge: Can Revenge Taste 'Sweet' If It Aims at a Different Target?" *Journal of Experimental Social Psychology* 56:191–202.
- Tuch, S.A., Sigelman, L., & MacDonald, J.A. (1999). The polls-trends: Race relations and American youth. *Public Opinion Quarterly*, 63, 109-148.

Thank you for your attention!

Rauhut&Chapkovkkij2L220H7 Seite 19